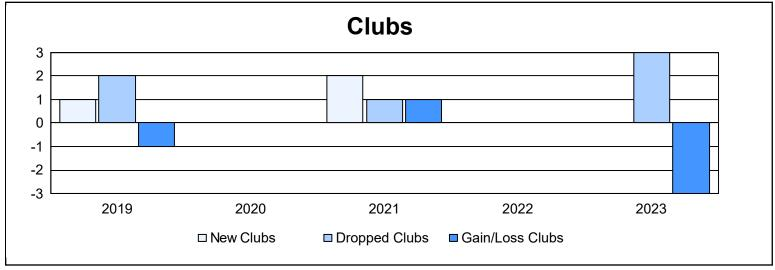
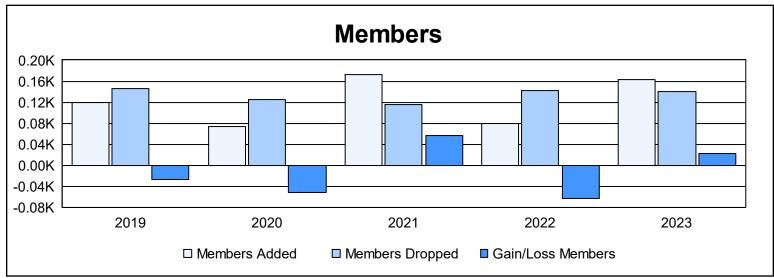
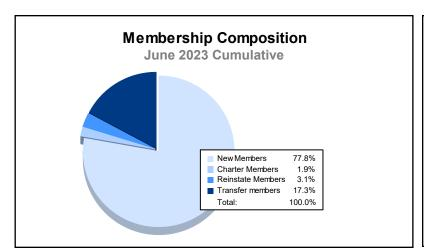
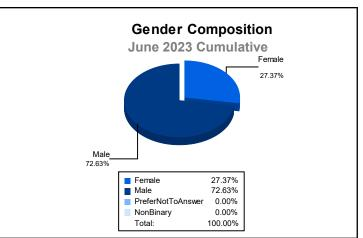
District A 1 As of June 2023 Cumulative

Year	New Clubs	Dropped Clubs	Gain/ Loss Clubs	New Members	Charter Members	Reinstate Members	Transfer Members	Total Member Added	Total Members Dropped	Gain/ Loss Members
2018-2019	1	2	-1	82	24	8	5	119	146	-27
2019-2020	0	0	0	55	1	5	13	74	125	-51
2020-2021	2	1	1	102	38	5	27	172	115	57
2021-2022	0	0	0	73	0	3	3	79	142	-63
2022-2023	0	3	-3	126	3	5	28	162	140	22
Average	1	1	-1	88	13	5	15	121	134	-12









MBR0065 Page 2 of 2 5/10/2024 0:27:34PM